



SWITCHPATH™ REMOTE KIT INSTALLATION GUIDE

Thank you for your purchase of the **AWE SwitchPath™** Remote Kit! For up to the minute fitment information, be sure to visit www.AWE-Tuning.com.

As always, AWE Performance Specialists are standing by for any questions, at 215-658-1870, or performance@AWE-Tuning.com.

PARTS LIST

SWITCHPATH™ REMOTE KIT

- 1 Control box and harness
- 2 SwitchPath™ Remotes
- 1 Remote mount
- 1 Valve simulator
- 2 Plastic screws
- 8 Cable ties

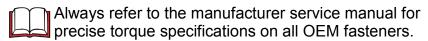
INSTALLATION INSTRUCTIONS

Read complete installation instructions before performing any work on the vehicle. These instructions are intended to apply to a wide variety of vehicles; pictures and details may vary.

STEP 1



Before performing any electrical work, disconnect the vehicle battery's ground terminal cable.



To begin the installation process, locate the valve control motor(s) on the exhaust system.

Unplug the factory harness located on the valve control motors, as shown by **Arrow A** in **Figure 1-1** and plug it into the female connector located on the supplied harness shown by **Arrow B** in **Figure 1-2**.





STEP 2

Connect the male end, shown by the arrow in **Figure 2**, into the female connector on the factory valve control motor.

If a second valve control motor is present, run the longer leg of the harness through a safe location. Plug the male end of the harness into the second factory valve control motor.




Be sure the harness and control box does not make contact with any hot exhaust pipes or moving parts.



STEP 3

Install the supplied valve simulator into the driver's side factory plug and cable tie the factory harness out of the way. Shown by the arrow in **Figure 3** is a suggested location for placing the factory plug.




STEP 4

Use the supplied cable tie to secure the harness away from the elements and hot exhaust components.

Tucking the excess harness into bumper panels is recommended, shown by the arrow in **Figure 4**.



Be sure the SwitchPath™ controller & harness will not make contact with a hot exhaust.



STEP 5

Reconnect the vehicle battery and turn vehicle ignition to on position without starting the engine. Cycle the SwitchPath™ Remotes on and off using the remote's buttons. Once the sound of the valves opening and closing is heard, the SwitchPath™ Remote is working properly, and the vehicle may be started.

The SwitchPath™ Remote can be hung on a keychain, or located on the inside of the vehicle using the supplied mount. The mount will need to first be secured using the supplied double-sided tape or plastic screws to attach the mount to the desired location within the cabin (i.e. in the center console or glovebox).

Mount shown next to the remote in **Figure 5**.



ENJOY!



CARE

The default valve position is "closed". Upon turning the ignition off, the valve will eventually return to the "closed" position.

Any questions or comments, please do not hesitate to contact us:

AWE

199 Precision Drive Horsham, PA 19044 215-658-1670 performance@AWE-Tuning.com



Summary:

This warranty is in place for all AWE brand products, and works in conjunction with any incremental specific product warranties or guarantees as listed on AWE-Tuning.com. This warranty protects against manufacturer defect. A performance car is only as strong as its weakest link. Therefore, it is vital that you maintain your vehicle to factory specifications. By installing or using the purchased product, the Consumer accepts this warranty and any specific Manufacturer warranties enclosed. The following warranty is valid only in the United States and Canada. The Manufacturer's full warranty applies to all products sold.

Covered:

All AWE brand products against manufacturer defect. Please note that special order items are not returnable.

Period

Secor Ltd. (AWE) warrants this **SwitchPath™ Control Kit** to the original retail purchaser (Consumer) against manufacturer's defects as follows: **ONE** (1) **YEAR on electronics** from purchase date from AWE directly or from AWE authorized retailer. Proof of purchase will be required.

Condition of system:

In the event of a return, product must be returned with no signs of abuse, incorrect installation, forced installation, motorsports usage, or product altering whatsoever. Actions will be granted upon receipt of product at AWE, after inspection.

Action:

Returns and warranty claims <u>MUST BE HANDLED THROUGH ORIGINAL LOCATION OF PURCHASE</u>. Upon verification of warranty coverage, AWE will, at its sole option, repair, replace or consult toward remedy for the defective product, without charge. This is the only remedy the Consumer has for any loss or damage, however arising, due to nonconformity in or defect of the product. This warranty does not cover consequential damage, loss of time or revenues, labor, inconvenience, loss of use of vehicle, shipping, damage to the vehicle or components, or other incidental or indirect damage.

Labor:

Labor is not covered.

Shipping:

Shipping charges are not covered.

Restocking

AWE reserves the right to charge a 20% restocking fee for products that are returned.

Exclusions

Use of product in Motorsports or Racing conditions is grounds for warranty denial. Motorsports and Racing is an inherently abusive operational condition, and it is impossible to warranty for this type of usage. Warranties may be voided if product is not installed by an authorized AWE dealer. Warranties will be voided if product is improperly serviced, modified, or used in a way not intended by the Manufacturer. The Consumer is responsible for ensuring that the product is installed in a safe and proper manner, and should cease usage of the product immediately if an unsafe or improper condition is noted. If an unsafe or improper condition is noted, the Consumer should then immediately contact the facility where the product was installed, or AWE.

Other:

EXCEPT AS EXPRESSLY SET FORTH ABOVE, AWE MAKES NO WARRANTY, EXPRESS OR IMPLIED, AS TO ANY MATTER WHATSOEVER INCLUDING ANY IMPLIED WARRANTY OF MERCHANTABILITY OR FITNESS FOR A PARTICULAR PURPOSE. IN NO EVENT SHALL AWE BE LIABLE FOR ANY SPECIAL, INCIDENTAL, INDIRECT OR CONSEQUENTIAL DAMAGES HOWEVER CAUSED, ON ANY THEORY OF LIABILITY, AND WHETHER OR NOT AWE HAS BEEN ADVISED OF THE POSSIBILITY OF SUCH DAMAGES. AWE's sole liability on any claim of any kind, whether in contract, tort, or otherwise, for any loss or damage arising out of, connected with, or resulting from the manufacture, sale, delivery or use of the products sold hereunder shall in no case exceed the amount actually paid to AWE for the applicable product. These limitations shall apply notwithstanding any failure of essential purpose of any limited remedy.