Installation instructions For set # 15.3118 99-03 VW Golf A-4 Platform Rear Axle Beam Bushings



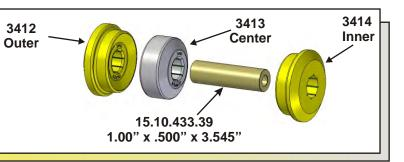
© 2003 Energy Suspension. All rights reserved. May not be reproduced, in any form, or by any means, without the written consent of Energy Suspension.


It is recommended that if you are unfamiliar with this type of work that you refer to a qualified service center specializing in this type of work. It is also recommended that if you choose to do this work yourself that a factory service manual be obtained for the proper procedures pertaining to removal, replacement and proper torque specifications for your vehicle. This instruction sheet is intended as a guideline for the safe installation of Energy Suspension's polyurethane bushings, once you have removed the factory suspension components from your vehicle. Wheel alignment is almost always disturbed when suspension components are removed or replaced. It is recommended that you have the alignment checked on your vehicle at a qualified alignment shop.

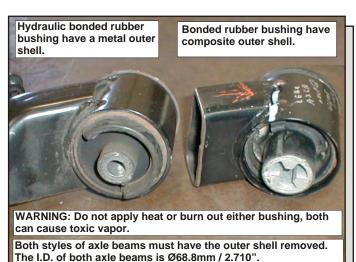
17399 26/SEP/03 BRH

Parts list:

2 ea 3412 (outer bushing for both sides).
2 ea 3413 (center bushing for both sides).
2 ea 3414 (inner bushing for both sides).
2 ea 15.10.433.39 (1.00" x .500" x 3.545" sleeve).
6 ea 9.11108 (Formula 5 Prelube).







Securely hold the axle beam in a vice and use a bushing driver to drive out the O.E. Bushing.

